# How to complete Access NI

### This guide is for Scouters applying for the first time or for renewal

# 



# Before you start you will need...

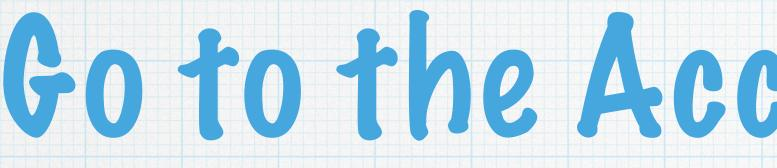
### \* Scouting Ireland Access NI pin number - 667497

### \* Your home addresses for the last 5 years

### \* Your national insurance number

### \* Your passport and drivers licence numbers (if you have these documents)





### \* https://www.nidirect.gov.uk/information-andservices/accessni-criminal-record-checks/applyaccessni-check

# Go to the Access NI website..



# Apply for an enhanced check

### **AccessNI:** Criminal record checks

### Apply for an AccessNI check

- Apply online for a basic check
- Apply online for a basic check through a responsible body
- Apply online for a standard check through a registered body
- Apply online for an enhanced check through a registered body
- Costs and turnaround times
- Log in to an nidirect account




### **Popular in apply for an** accessni check

- Log in to an nidirect account
- Apply online for an enhanced check through a registered body
- Apply online for a basic check
- Apply online for a basic check through a responsible body
- Apply online for a standard check through a registered body



## scroll down and click on ..

## Create or log in to an nidirect account or apply for an > enhanced check 🖙





# Create an account or sign in if you already have one ..

### Do you have an nidirect account?

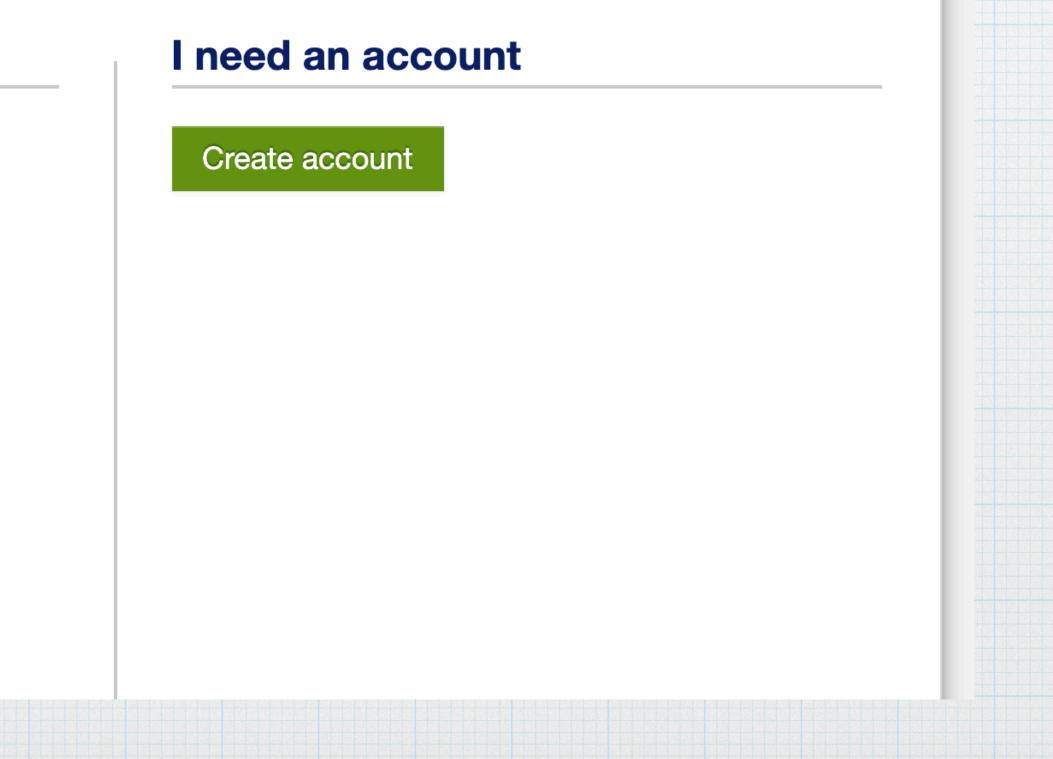
### I have an account

- \* Indicates a required field
- \* Email address

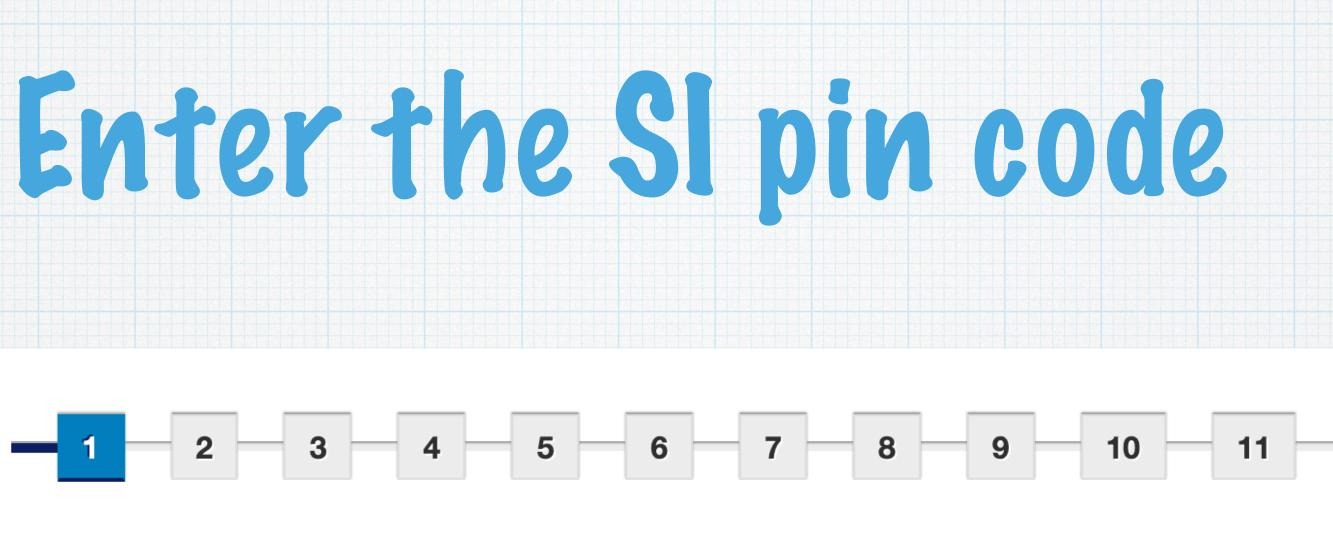
### \* Password

Sign in

<u>I've forgotten my password</u> <u>Manage my account details</u>







### Enhanced disclosure - Step 1 of 11

\* Indicates a required field

### **PIN code**

Personal Identification Number – PIN

Please enter the PIN code provided by the organisation asking you to complete this application.

667497





# Check the details are correct.



### Enhanced disclosure - Step 2 of 11

### **Confirm body**

The selected body is: Scouting Ireland

Signatory: Margaret Mary Moore Lewy

Click 'Back' to change the body or 'Next' to continue





# Complete all of the questions

### Enhanced disclosure - Step 3 of 11

Ifter completing each page, your information is automatically saved.

\* Indicates a required field

### **Applicant's details**

\* Title

\* Surname / Last name

Enter your current surname or last name. This will be the name that appears on your Disclosure Certificate.

### Forename(s) / First name(s)

Please write your full forename(s) / first name(s), not just initials. Include all your forename(s) / first name(s) if you have more than one. This will be the name(s) that appears on your Disclosure Certificate.

### Name usually known by

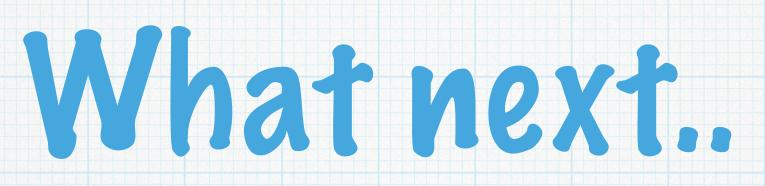
Enter the name by which you are most commonly known.



# Complete the ID validation form

- \* Pownload the IP validation form from here
- \* Write in your access ni reference number
- \* Your group leader then needs to check your ID 1 form of ID from group 1 and 2 forms of ID from group 2
- \* The ID validation form must be signed and sent to SI to Margaret Lewy Moore
- \* Only once this verification form is received will the application be complete





# Within a few weeks you will receive your access ni form. If it is blank with no convictions your application will have been successful added to the database

\* If there are convictions on your access ni form then SI may need to follow up with you.

